

#### **Benefits**

#### **Business Alignment**

- Support for demanding voice/video/ data applications to enhance mobile worker productivity and convenience
- Role-based grouping of users, devices, and applications
- To deliver priority, QoS, and security in accordance with business needs
- Seamless roaming across an entire multi-subnet
- Campus without the need for cumbersome client software
- Integrated management, security, and QoS features reduce operating cost and ensure a consistent user experience regardless of location

#### **Operational Efficiency**

- Centralized visibility and control from NetSight<sup>™</sup> accelerates problem resolution, optimize network utilization, and automate management
- Adaptive architecture reduces complexity and optimizes information flow for each application
- Dynamic Radio Management when used for planning and monitoring ensures optimal spectrum coverage resulting in the best end-user quality of experience
- Flexible Client Access optimizes throughput for 802.11ac/n clients in today's mixed ac, n, and a/b/g client environments





# ExtremeWireless™ 3965 i/e Outdoor Access Point

Extends Ultra-High Performance and High-Density Outdoors

#### **Product Overview**

The AP3965i/e is an ultra-high performance 802.11a/b/g/n/ac wave 2 outdoor access point that extends mobility beyond the walls. These outdoor access points are designed to operate in harsh environments such as warehouses, manufacturing plants, parks and stadiums. The AP3965 uses 802.3at Power over Ethernet (PoE+) for maximum performance and can operate within an 803.2af power budget with reduced performance.

The AP3965i/e is available in both internal and external antenna models. The AP3965i comes with an integrated eight port antenna array for ease of installation. The AP3965e requires professional installation and includes eight standard N-type antenna connectors with integrated lightning protection supporting both 2.4GHz and 5GHz band antennas.

The AP3965i/e is built on the latest Wi-Fi technology including 802.11ac wave2, dynamic radio management, and spectrum analysis with interference classification, beamforming, multi-user MIMO, self-forming and self-healing meshing, security, role-based authentication, authorization, and access control. The 4x4:4 platform is capable of delivering up to 2.5 Gbps over-the-air-performance and up to 90,000 packets per second on the wire port. Multiple antenna offerings (e.g., Omni, sector, and panel) for the AP3965e ensure that deployments can be optimized to meet any unique coverage or capacity needs.

# **Specifications**

Product Feature	AP3965i/e	
Ge	eneral	
High Performance Enterprise Class AP	✓	
Number of Radios	2	
MIMO Implementation for High Performance 11ac & 11n Throughputs	4x4	
Number of Spatial Streams	4	
Number of Simultaneous Users (MU-MIMO)	3	
Maximum Throughput 2.4GHz Radio	800 Mbps	
Maximum Throughput 5GHz Radio	1.732 Gbps	
Maximum Throughput per AP	2.532 Gbps	
RFC2285 Wire/Wireless Forwarding Rate	90,000 pps	
Number of SSIDs Supported per Radio/Total	8/16	
Simultaneous Users per Radio/Total	240/480 per AP	
Simultaneous Voice Calls (802.11b, G.711, R>=78)	12 or Greater	
Mode of Operation	Semi-Autonomous	
Plug and Play Operation/Zero Touch Deployment	✓	
	WPA, WPA2 (AES), 802.11i, 802.1x, IPSec, IKEv2,	
Security and Standards	PKCS #10, X509 DER / PKCS #12, SSL	
Multiple Op	erating Modes	
Intelligent Thin AP	Encryption, Security, QoS and RF Management Done on AP	
Distributed and Centralized Data Paths Within Same SSID	✓	
Application Based Distributed and Centralized Data Paths Within Same User/Device Session	✓	
Simultaneous RF Monitoring and Client Services	✓	
In-Channel WIDS	✓	
In-Channel WIPS	✓	
Dedicated Multi-Channel WIDS (Guardian Mode)	✓	
Dedicated Multi-Channel WIPS (Guardian Mode)	✓	
Dedicated multi-channel RF spectrum analysis and fingerprinting	✓	
Locates Devices and Threats via RF Triangulation	✓	
Self-Forming and Self-Healing Meshing	✓	
Remote Access Point	✓	
Hardware-Based, End-to-End Data and Control Plane Encryption	✓	
Private and Public Cloud Deployments	✓	
SSL	✓	
Multi-Channel Dedicated Security Scanning and Spectrum Analysis	✓	

<sup>\*</sup> Actual available power would vary based on local regulatory requirement and actual channels used for operation

# Specifications (cont.)

Product Feature	AP3965i/e				
Hybrid	Operation				
Security Scanning and Serve Clients on Same Radio	· ✓				
Security Scanning and Spectrum Analysis on Same Radio	✓				
Spectrum Analysis and Serve Clients on Same Radio	✓				
Multi-Channel Dedicated Security Scanning and Spectrum Analysis	✓				
Radio Ch	aracteristics				
Max Radi Radio 1 (5GHz)	iated Power  29 dBm (AP3965i)				
Radio 2 (2.4GHz)	29 dBm (AP3965i)				
	(Integrated Antenna)				
Radio 1 (5GHz)	5 dBi (AP3965i)				
Radio 2 (2.4GHz)	5 dBi (AP3965i)				
	dio Management				
Dynamic Channel Control	802.11h: DFS and TPC support (ETSI)				
Efficient Use of the Spectrum with a Multi-Channel Architecture	√ · · · · · ·				
Automatic Transmit Power and Channel Control	✓				
Self-Healing with Coverage Gap Detection	✓				
Band Steering with Multiple Steering Modes	✓				
Spectrum Load Balancing of Clients	✓				
Airtime Fairness	✓				
Performance Protection in Congested RF Environments	✓				
Fast Transition Roaming (802.11k)	✓				
Mitigates Co-Channel Interference with Coordinated Access	<b>√</b>				
Mitigates Adjacent Channel Interference with Optimized Receive Sensitivity	✓				
Efficient Reuse of Channels at Shorter Intervals	✓				
Mitigates Non 802.11 Interference Without Dedicated Radios	✓				
Probe Suppression and Client Link Monitoring	✓				
Management Frame Protection (802.11w)	✓				
Automatic Discovery of Networks by Pre-Authenticated Devices (802.11u)	✓				
Quality of Service					
Quality of Service (WMM, 802.11e)	✓				
Power Save (U-APSD)	✓				
Fast Secure Roaming and Handover Between APs (802.11r)	✓				
Pre-Authentication (Pre-Auth)	✓				
Opportunistic Key Caching (OKC)	✓				
Bonjour/LLMNR/UPnP Identification, Containment and Control	✓				

# **Specifications (cont.)**

Product Feature	AP3965i/e	
Supports Voice, Video and Data Using the Same SSID	<b>✓</b>	
Prioritizes Voice Over Data for Both Tagged and Untagged Traffic	✓	
Rate Limiting (Rule and User-Based)	✓	
Rule and Role Based QoS Processing	✓	
Multicast	Rate Control	
Multicast to Unicast Conversion	✓	
Adaptable Rate Multicast	✓	
Power Save Mode Optimization for Multicast	✓	
Wireles	s Services	
Media Access Protocol	CSMA/CA with ACK	
Data Rates	<ul> <li>802.11a: 6, 9, 12, 18, 24, 36, 48, 54 Mbps</li> <li>802.11b: 1, 2, 5.5, 11 Mbps</li> <li>802.11g: 1, 2, 5.5, 6, 9, 11, 12, 18, 24, 36, 48, 54 Mbps</li> <li>802.11 02.11n Performance Table below</li> <li>802.11ac: See 802.11ac Performance Table below</li> <li>Receiver Sensitivity</li> <li>802.11a:</li> <li>-92DdBm @ 6Mbps</li> <li>-77DdBm @ 54Mbps</li> <li>802.11g:</li> <li>-91DdBm @ 6Mbps</li> <li>-78DdBm @ 54Mbps</li> <li>802.11n: See 802.11n Receiver Sensitivity Table below</li> <li>802.11ac: See 802.11ac Receiver Sensitivity Table below</li> </ul>	
Frequency Bands	<ul> <li>802.11ac/a/n:</li> <li>5.15 to 5.25 GHz (FCC/IC/ETSI)</li> <li>5.25 to 5.35 GHz (FCC/IC/ETSI)*</li> <li>5.47 to 5.725 GHz (FCC/IC/ETSI)*</li> <li>5.725 to 5.850 GHz (FCC/IC)</li> <li>802.11b/g/n:</li> <li>2.400 to 2.4720 GHz (FCC/IC)</li> <li>2.400 to 2.4835 GHz (ETSI)</li> <li>*FCC/IC DFS certification in progress</li> </ul>	
Wireless Modulation	802.11ac: BPSK, QPSK, 16QAM, 64QAM, 256QAM with OFDM     802.11ac Packet Aggregation: A-MPDU, A-MSDU 802.11ac Very High-Throughput     (VHT): VHT20/40/80     802.11ac Advanced Features: LDPC, STBC, Maximum Likelihood (ML) Detection     802.11n: BPSK, QPSK, 16QAM, 64QAM with OFDM     802.11n High-throughput (HT) support: HT 20/40 802.11n Packet aggregation:     4-MPDU, A-MSDU 802.11n Advanced Features: LDPC, STBC and TxBF     802.11a: BPSK, QPSK, 16QAM, 64QAM with OFDM     802.11g: DSSS and OFDM     802.11b: DSSS	
Inte	rfaces	
# 10/100/1000 Base T Ethernet autosensing link	2	
Mo	unting	
Flat Wall Mounting (Included)	✓	

# Specifications (cont.)

Product Feature	AP3965i/e	
Enviro	onmental	
Environmental	<ul> <li>Protection: IP67 / NEMA6</li> <li>Operating:</li> <li>-Temperature -30° C to +60° C (-22° F to + 158° F)</li> <li>-Humidity 0%-95% (noncondensing)</li> <li>Storage:</li> <li>-Temperature40° C to +70° C (-40° F to +158° F)</li> <li>Transportation:</li> <li>-Temperature -40° C to +70° C (-40° F to +158° F)</li> </ul>	
Wireles	s and EMC	
Compliance	• FCC CFR 47 Part 15, Class B • • ICES-003 Class B • • FCC Subpart C 15.247 • FCC Subpart E 15.407 • RSS-210 • EN 301 893 • EN 300 328 • EN 301 489 1 & 17 • EN50385 • EN 55022 (CISPR 22) • EN 60601-1-2 • AS/NZS4268 + CISPR22	
Safety	• IEC 60950-1  • • IEC60950-22  • • EN 60950-1  • • UL 60950-1  • • UL 60950-22  • • CSA 22.2 No.60950-1-03  • • CSA 2.2 No. 60950-22  • • AS/NZS 60950.1	
Mec	hanical	
Dimensions (Outer Diameter x Height)	• 9.5' x 8.23" x 2.36" - AP3965i • 9.5" x 8.23" x 2.36"- AP3965e (including lightning protectors)	
Weight	• AP3965e - 4.4lbs (1.99 Kg) • AP3965i - 3.4lbs (1.5 Kg)	
Max Power Consumption	17 W (w/o PSE)	
Warranty	1 Year Hardware Replacement	

# **Ordering Information**

Part Number	Description			
Access Points				
31016	WS-AP3965i_FCC (US, Puerto Rico, Colombia) Dual Radio 802.11ac/abgn, 4x4:4 MIMO outdoor access point with eight internal antenna array (Requires V10.01)			
31017	WS-AP3965i-ROW (Verify country availability before ordering) Dual Radio 802.11ac/abgn, 4x4:4 MIMO outdoor access point with eight internal antenna array (Requires V10.01)			
31018	WS-AP3965e-FCC (US, Puerto Rico, Colombia) Dual Radio 802.11ac/abgn, 4x4:4 MIMO outdoor access point with eight standard N connectors for external antenna array (Requires V10.01 or higher, and antennas must be ordered separately)			
31019	WS-AP3965e-ROW (Verify country availability before ordering) Dual Radio 802.11ac/abgn, 4x4:4 MIMO outdoor access point with eight standard N connectors for external antenna array (Requires V10.01 or higher, and antennas must be ordered separately)			
Antennas (Requ	ired for AP3965e)			
30711	WS-AO-DQ05120N, Outdoor 2.4GHz/5GHz 4 feed, 5dBi, 120 degree sector Antenna with Standard N-type plug			
30712	WS-AO-5Q04060N ,Outdoor, 4.9-6.1GHz 4-feed, 4dBi, 60 degree sector antenna with standard N-type plug			
30713	WS-AO-2Q05060N, Outdoor, 2.3-2.7GHz 4-feed, 5dBi, 60 degree sector antenna with standard N-type plug connector			
30714	WS-AO-DE07025N, Outdoor 2.4GHz/5GHz, eight feed, 6.5/5.5dBi, 25 degree sector antenna with standard N-type plug connector			
30715	WS-AO-DE13025N, Outdoor 2.4GHz/5GHz, 8-feed, 13/11 dBi, 25 degree sector antenna with standard N-Type plug connector			
30716	WS-AO-5Q05025N, Outdoor 5.15-5.875 GHz, 4-feed, 5 dBi, 25 degree sector antenna with standard N-Type plug connector			
30717	WS-AO-5Q11025N, Outdoor 5.15-5.875 GHz, 4-feed, 11 dBi, 25 degree sector antenna with standard N-Type plug connector			
30718	WS-AO-DE10055N, Outdoor, 2.4-2.5/5.15-5.875GHz, 8-feed, 10/6dBi, 55 degree panel antenna with standard N-type plug connector			
30720	WS-AO-DE07100N, Outdoor, 2.4-2.5/5.15-5.875GHz, 8-feed, 7dBi, 100 degree panel antenna with standard N-type plug connector			
30724	WS-AO-DQ04360N Outdoor, 2.4-2.5/5.15-5.875GHz, 4-feed 4dBi, Omni antenna with standard N-type plug connector			
WS-AO-5D23009N	Outdoor, 5GHz, dual-polarization, 23 dBi, 9 deg, panel with two standard N-type plug connectors (not supported on 11n outdoor APs)			
Acce	essories			
WS-CAB-6DBATN-SN	6dB attenuator with standard N-type connector			
WS-CAB-10DBATN-SN	10dB attenuator with standard N-type connector			
WS-CAB-NP-RPNP	RN type plug connector to connect existing antenna with RN jack connector to AP3965e. Only antennas of same type as certified with AP3965e shall be connected			
WS-CAB-NP-RPNJ	RN type jack connector to connect existing antenna with RN plug connector to AP3865e. Only antennas of same type as certified with AP3865e shall be connected			
WS-CAB-L200C20N	20 foot LMR200 Cable With Standard N-type Jack and Plug Connectors			
WS-CAB-L400C20N	20 foot LMR400 Cable With Standard N-type Jack and Plug Connectors			
WS-CAB-L400C06N	6 foot LMR400 Cable With Standard N-type Jack and Plug Connectors			

# Ordering Information (cont.)

Part Number	Description
WS-CAB-L400C50N	50 foot LMR400 Cable With Standard N-type Jack and Plug Connectors
WS-CAB-L400C75N	75 foot LMR400 Cable With Standard N-type Jack and Plug Connectors
WS-CAB-L600C25N	25 foot LMR600 Cable With Standard N-type Jack and Plug Connectors
WS-CAB-L600C50N	50 foot LMR600 Cable With Standard N-type Jack and Plug Connectors
WS-CAB-NTERM	Standard N-type Plug Terminator
30514	WS-MBO-ART01 Articulating Mounting Bracket
30515	WS-MB-WALLEXT01 Extension Bracket Kit for Indoor and Outdoor antennas. Supports 30702, 30705, 30707, 30711, 30714, 30715, 30718, 30720 and WS-AO-5D23009N
Mid-Span	PoE Devices
PD-9001GO-ENT	Outdoor, Single port, 1 Gigabit 802.3at PoE Injector (30 W)
PD-9501GO-ENT	Outdoor, Single-Port, 1 Gigabit 802.at+ PoE Injector (60W)

### **Data Rates**

2.4MHz Radio (802.11n)

Data Student		HT20		HT40	
Descriptor	Data Streams	Normal GI	Short GI	Normal GI	Short GI
MCS0	1	6.5	72	13.5	15
MCS1	1	13	14.4	27	30
MCS2	1	19.5	21.7	40.5	45
MCS3	1	26	28.9	54	60
MCS4	1	39	43.3	81	90
MCS5	1	52	57.8	108	120
MCS6	1	58.5	65	121.5	135
MCS7	1	65	72.2	135	150
MCS8	1	13	14.4	27	30
MCS9	1	26	28.9	54	60
MCS10	1	39	43.3	81	90
MCS11	1	52	57.8	108	120
MCS12	1	78	86.7	162	180
MCS13	1	104	115.6	216	240
MCS14	1	117	130	243	270

### **Data Rates**

5 MHz Radio (802.11ac)

Descriptor Data Streams		HT20			40	НТ	
Descriptor	Data Streams	Normal GI	Short GI	Normal GI	Short GI	Normal GI	Short GI
MCS0	1	6.5	7.2	13.5	15	29.3	32.5
MCS1	1	13	14.4	27	30	58.5	65
MCS2	1	19.5	21.7	40.5	45	87.8	97.5
MCS3	1	26	28.9	54	60	117	130
MCS4	1	39	43.3	81	90	175.5	195
MCS5	1	52	57.8	108	120	234	260
MCS6	1	58.5	65	121.5	135	263.3	292.5
MCS7	1	65	72.2	135	150	292.5	325
MCS8	1	78	86.7	162	180	351	390
MCS9	1	N/A	N/A	180	200	390	433.3
MCS0	2	13	14.4	27	30	58.5	65
MCS1	2	26	28.9	54	60	117	130
MCS2	2	39	43.3	81	90	175.5	195
MCS3	2	52	57.8	108	120	234	260
MCS4	2	78	86.7	162	180	351	390
MCS5	2	104	115.6	216	240	468	520
MCS6	2	117	130	243	270	526.5	585
MCS7	2	130	144.4	270	300	585	650
MCS8	2	156	173.3	324	360	702	780
MCS9	2	N/A	N/A	360	400	780	866.7
MCS0	3	19.5	21.7	40.5	45	87.8	97.5
MCS1	3	39	43.3	81	90	175.5	195
MCS2	3	58.5	65	121.5	135	263.3	292.5
MCS3	3	78	86.7	162	180	351	390
MCS4	3	117	130	234	270	526.5	585
MCS5	3	156	173.3	324	360	702	780
MCS6	3	175.5	195	364.5	405	N/A	N/A
MCS7	3	195	216.7	405	450	877.5	975
MCS8	3	234	260	486	540	1053	1170
MCS9	3	260	288.9	540	600	1170	1300
MCS0	4	26	28.9	54	60	117	130
MCS1	4	52	57.8	108	120	234	260
MCS2	4	78	86.7	162	180	351	390
MCS3	4	104	115.6	216	240	468	520
MCS4	4	156	173.3	324	360	702	780
MCS5	4	208	231.1	432	480	936	1040
MCS6	4	234	260	486	540	1053	1170
MCS7	4	260	288.9	540	600	1170	1300
MCS8	4	312	346.7	648	720	1404	1560
MCS9	4	N/A	N/A	720	800	1560	1733.3

## **Receiver Sensitivity**

2.4 MHz, 11g Radio

TYPICAL SENSITIVITY AT EACH RF CHAIN. FRAME (1000-BYTE PDUS) ERROR RATE <10% AT ROOM TEMP. 25° C $^{7}$			
54 Mbps	-80 dBm		
48 Mbps	-81 dBm		
36 Mbps	-85 dBm		
24 Mbps	-88 dBm		
18 Mbps	-92 dBm		
11 Mbps	-94 dBm		
9 Mbps	-95 dBm		
6 Mbps	-97 dBm		

<sup>&</sup>lt;sup>1</sup> 802.11G: IEEE STD 802.11G/D8.2-APR 2003 Part 11 Paragraph 19.5.1

## **Receiver Sensitivity**

2.4 MHz, 11n Radio

Typical Sensitivity at Each RF Chain. Frame (1000-BYTE PDUS) Error Rate <10% at Room Temp. 25°C <sup>72</sup>				
Rate	20MHz (dBm)	40MHz (dBm)		
(MSCO)	-96	-94		
(MSC1)	-94	-92		
(MSC2)	-92	-90		
(MSC3)	-88	-86		
(MSC4)	-85	-83		
(MSC5)	-80	-78		
(MSC6)	-79	-77		
(MSC7)	-77	-75		
(MSC8)	-93	-91		
(MSC9)	-91	-89		
(MSC10)	-89	-87		
(MS11)	-85	-83		
(MSC12)	-82	-80		
(MSC13)	-77	-75		
(MSC14)	-76	-74		
(MSC15)	-74	-72		
(MSC16)	-90	-88		
(MSC17)	-88	-86		
(MSC18)	-86	-84		
(MSC19)	-82	-80		
(MSC20)	-79	-77		

<sup>&</sup>lt;sup>1</sup> Should Comply to 802.11N: IEEE P802.11NSEP 2009 Table 20.22

<sup>&</sup>lt;sup>2</sup> MCSO to MCS7 Are Measured on the AP3935E HW, MCS8-MCS23 Are Interpolated From the MCS0-MCS7 Measurements

## **Receiver Sensitivity Cont.**

2.4 MHz, 11n Radio

Typical Sensitivity at Each RF Chain. Frame (1000-BYTE PDUS)  Error Rate <10% at Room Temp. 25°C 12				
Rate	20MHz (dBm)	40MHz (dBm)		
(MSC21)	-74	-72		
(MSC22)	-73	-71		
(MSC23)	-71	-69		
(MSC24)	-87	-85		
(MSC25)	-85	-83		
(MSC26)	-83	-81		
(MSC27)	-79	-77		
(MSC28)	-76	-74		
(MSC29)	-71	-69		
(MSC30)	-70	-68		

<sup>&</sup>lt;sup>1</sup> Should Comply to 802.11N: IEEE P802.11NSEP 2009 Table 20.22

## **Receiver Sensitivity**

5 MHz, 11ac Radio

Typical Sensitivity at Each RF Chain. Frame (1000-BYTE PDUS) Error Rate <10% at Room Temp. 25°C12				
Rate	20MHz (dBm)	40MHz (dBm)	80MHz (dBm)	
(MSC0,1)	-95	-92	-89	
(MSC1,1)	-93	-90	-87	
(MSC2,1)	-90	-87	-84	
(MSC3,1)	-86	-83	-80	
(MSC4,1)	-83	-80	-77	
(MSC5,1)	-79	-76	-73	
(MSC6,1)	-78	-75	-72	
(MSC7,1)	-76	-73	-70	
(MSC8,1)	-72	-69	-66	
(MSC9,1)	N/A	-67	-64	
(MSC0,2)	-92	-89	-86	
(MSC1,2)	-90	-87	-84	
(MSC2,2)	-87	-84	-81	
(MSC3,2)	-83	-80	-77	
(MSC4,2)	-80	-77	-74	
(MSC5,2)	-76	-73	-70	
(MSC6,2)	-75	-72	-69	
(MSC7,2)	-73	-70	-67	
(MSC8,2)	-69	-66	-63	
(MSC9,2)	N/A	-64	-61	

<sup>&</sup>lt;sup>1</sup> Should Comply to 802.11AC

<sup>&</sup>lt;sup>2</sup> MCSO to MCS7 Are Measured on the AP3935E HW, MCS8-MCS23 Are Interpolated From the MCS0-MCS7 Measurements

<sup>&</sup>lt;sup>2</sup> MCS0,1 to MCS9,1 Are Measured on the AP3935E HW, MCS0,-MCS9 for 2 and 3 SS Are Interpolated From the MCS0,1-MCS9,1 Measurements

## **Receiver Sensitivity Cont.**

5 MHz, 11ac Radio

Typical Sensitivity at Each RF Chain. Frame (1000-BYTE PDUS)  Error Rate <10% at Room Temp. 25°C <sup>72</sup>			
Rate	20MHz (dBm)	40MHz (dBm)	80MHz (dBm)
(MSC0,3)	-89	-86	-83
(MSC1,3)	-87	-84	-81
(MSC2,3)	-84	-81	-78
(MSC3,3)	-80	-77	-74
(MSC4,3)	-77	-74	-71
(MSC5,3)	-73	-70	-67
(MSC6,3)	-72	-69	-66
(MSC7,3)	-70	-67	-64
(MSC8,3)	-66	-63	-60
(MSC9,3)	N/A	-61	-58
(MSC0,4)	-86	-83	-80
(MSC1,4)	-84	-81	-78
(MSC2,4)	-81	-78	-75
(MSC3,4)	-77	-74	-71
(MSC4,4)	-74	-71	-68
(MSC5,4)	-70	-67	-64
(MSC6,4)	-69	-66	-63
(MSC7,4)	-67	-64	-61
(MSC8,4)	-63	-60	-57
(MSC9,4)	N/A	-58	-55

<sup>&</sup>lt;sup>1</sup> Should Comply to 802.11AC

# **Receiver Sensitivity**

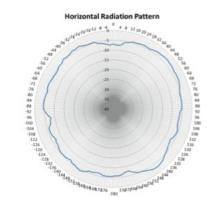
5 MHz, 11a Radio

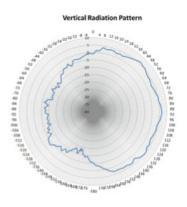
TYPICAL SENSITIVITY AT EACH RF CHAIN. FRAME (1000-BYTE PDUS) ERROR RATE <10% AT ROOM TEMP. 25° C $^{\prime}$			
54 Mbps	-79 dBm		
48 Mbps	-80 dBm		
36 Mbps	-84 dBm		
24 Mbps	-87 dBm		
18 Mbps	-91 dBm		
11 Mbps	-93 dBm		
9 Mbps	-94 dBm		
6 Mbps	-96 dBm		

<sup>&</sup>lt;sup>1</sup> Should Comply to 802.11A: IEEE STD 802.11A-1999 Part 11 Paragraph 17.3.10.1

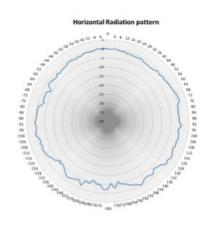
<sup>&</sup>lt;sup>2</sup> MCSO,1 to MCS9,1 Are Measured on the AP3935E HW, MCSO,-MCS9 for 2 and 3 SS Are Interpolated From the MCSO,1-MCS9,1 Measurements

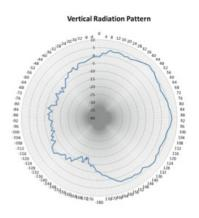
#### 3965i Antenna Radiation Patterns — 2.4GHz





### 3965i Antenna Radiation Patterns — 5 GHz





### Warranty

As a customer-centric company, Extreme Networks is committed to providing quality products and solutions. In the event that one of our products fails due to a defect, we have developed a comprehensive warranty that protects you and provides a simple way to get your products repaired or media replaced as soon as possible.

For full warranty terms and conditions please go to: <a href="mailto:support.extremenetworks.com">support.extremenetworks.com</a>

## **Service and Support**

Extreme Networks provides comprehensive service offerings that range from Professional Services to design, deploy and optimization of customer networks, customized technical training, to service and support tailored to individual customer needs.

Please contact your Extreme Networks account executive for more information about Extreme Networks Service and Support.



Phone +1-408-579-2800

©2019 Extreme Networks, Inc. All rights reserved. Extreme Networks and the Extreme Networks logo are trademarks or registered trademarks of Extreme Networks, Inc. in the United States and/or other countries. All other names are the property of their respective owners. For additional information on Extreme Networks Trademarks please see http://www.extremenetworks.com/company/legal/trademarks. Specifications and product availability are subject to change without notice. 10197-0219-14