

## Beneftis

#### Ideal Applications

- Enterprise WLAN
- Retail WLAN for Inventory, Staff, and Guest
- Hospitality
- Transportation and Logistics Warehouses
- Manufacturing Plants
- Warehouse Freezers
- Outdoor Parks and Sports Fields

#### Key Value

- Light Weight, Compact
- Internal Antenna Option
- External Antenna Option
- Multiple Mounting Systems; Wall, Pole, Vehicle Mount
- 802.3af PoE Mode
- Extended Temperature Spec; -40C to 70C
- Public Safety Enable 4.9 GHz
- Japan 802.11j
- Cellular Coexistence Filter (ACF)

#### Services

- WiNG 5 Distributed Intelligence
- Integrated DPI Engine
- NSiGHT<sup>™</sup> Analytics
- AirDefense™ Security Sensor
- ExtremeLocation<sup>™</sup>
- BLE Push Notifications
- ExtremeCloud™ Cloud-Managed Networking Platform (future)



# ExtremeWireless<sup>™</sup> WiNG 7662 i/e

**Outdoor Access Point** 

## **Product Overview**

Designed for installation in harsh environments; from hurricane force winds to sub-zero temperature. The AP 7662 Wave 2 802.11ac IP67 outdoor rated access point extends the ExtremeWireless WiNG enterprise grade wireless coverage outdoors in a sleek form factor that is easy to install against an exterior wall, pole mounted, or vehicle mounted.

## ExtremeWireless WiNG

ExtremeWireless WiNG enterprise grade OS includes a comprehensive feature set that delivers a self-optimizing, self-correcting Wi-Fi network to support devices from a consumer smartphone, enterprise laptop to a mobile computer and mobile printer.

## High Performance Application Visibility and Control

With the integrated Deep Packet Inspection engine, the AP 7662 provides on-board application visibility and control right on the AP itself. By running the full application QoS on the AP in realtime, network bottlenecks are avoided when compared to solutions that require tunneling packets to a central access controller. Integrated sensor firmware in the AP extends the Extreme Networks AirDefense<sup>™</sup> security suite across the network and outside the building.

With the new AP 7662, your network will get dual band, dual radio 802.11a/b/g/n/ac fully compatible with every wireless device from legacy 802.11abgn devices up to the newest 802.11ac MU-MIMO smartphones.

Cellular Coexistence Filter(ACF) - Minimizes interference from 3G/4G cellular networks, distributed antenna systems and commercial small cell/ femtocell equipment.

Available in two form factors to meet different deployment use cases. The AP 7662i (internal antenna) features an IP67 outdoor rated enclosure with three distinct mounting options for easy installation. The AP 7662e (external antenna) features an outdoor rated IP67 enclosure and internal circuity to extend the operating temperature from -40C to 70C; ideal for maximum range and performance in demanding industrial applications.

# ExtremeCloud Management

The AP 7662i/e is cloud-ready out of the box and supports future secure connectivity to ExtremeCloud<sup>™</sup>, a single pane of glass for cloud managing both the wired and wireless components of your network. Zero touch provisioning that significantly reduces deployment time. Select models enabled for use with ExtremeCloud in a future release.

See the <u>ExtremeCloud Data Sheet</u> for details and ordering part numbers.

# **Specifications**

Product Features	AP 7662			
802.11ac Capabilities				
802.11AC 2x2:2, MIMO, MU-MIMO 256-QAM, HT20/40/80 MHz	Packet Aggregation (AMSDU, AMPDU) RIFS, STBC, LDPC MIMO Power Save; 802.11ac Tx beamform; MRC			
Bluetooth	Bluetooth Low Energy (BLE) v4.2, and IEEE 802.15.4 compliant			
	Physical Characteristics			
Dimensions	AP-7662i - 8.6" x 7.1" x 2.7" - 218 mm x 180 mm x 69mm AP-7662e - 8.6" x 7.8" x 2.7" - 218 mm x 198 mm x 69mm			
Weight	AP-7662i - 2.4 lbs/ 1.1 kg AP-7662e - 2.8 lbs/ 1.3 kg			
Housing	IP67 rated outdoor use			
Available mounting	H-bracket (flush wall), Pole mount,			
LEDs Activity Indication	4 side-mounted LEDs; activity indication			
LAN Ethernet	2xIEEE 802.3 Gigabit Ethernet auto-sensing			
Configuration	Internal antenna model: AP-7662-680B30 External antenna model, 5 N-type antenna ports: AP-7662-680B40			
Antenna	AP-7662-680B30: 4.3 dBi - 2.4 GHz band; 5.3 dBi - 5GHz band with dual polarization capability			
Antenna connectors	AP-7662-680B40: Five N-type connectors. See Antenna Guide for available external antennas			
Console port	RJ45			
Warranty	1 Year Hardware Replacement			
	User Environment			
Operating Temperature	-40° F to 158° F/ -40° C to 70° C No Solar Load -40° F to 140° F/ -40° C to 60° C with Solar Load			
Storage Temperature	-40°F to 158°F/-40°C to 70°C			
Operating Humidity	0%-95% (noncondensing)			
Electrostatic Discharge	Condensing electrostatic			
Operating Altitude	8,000 ft. at 54 °F/12 °C			
Storage Altitude	30,000 ft. at 82 °F/28 °C			
Wind Rating	165 Mph gusts			
Power Specifications				
Operational Shock	IEC60721-3-4, Class 4M3, MIL STD 810G Method 516.6			
Operation Vibration	ASTM D3580-95, IEC60721-3-4, Class 4M3 (IEC 60068-2-64)			
Operating voltage	PoE-PD: 48VDC			
Operating current	PoE-PD: 230 mA at 48V typical			
PoE-PD class	802.3af, 802.3at			

# Specifications (cont.)

Product Features	AP 7662				
Networking Specification					
Layer 2 and Layer 3	Layer 3 routing, 802.1q, DynDNS, DHCP server/client, BOOTP client, PPPoE and LLDP				
Security	Stateful Firewall, IP filtering, NAT, 802.1x, 802.11i, WPA2, WPA TripleMethodology Rogue Detection: 2- dual-band WIPS sensing, on-board IDS, and secure guest access (hotspot) with captive portal, IPSec and RADIUS Server				
Quality of Service (QoS)	WMM, WMM-UAPSD, 802.1p, Diffserv, and TOS				
	Radio Specification				
Wireless Medium	Direct Sequence Spread Spectrum (DSSS), Orthogonal Frequency Division Multiplexing (OFDM), and Spatial Multiplexing (MIMO)				
Network Standards	IEEE 802.11a/b/g/n/ac, 802.11d and 802.11i WPA2, WMM, and WMM-UAPSD, L2TPv3, Client VPN, MESH, Captive Portal server, Support SNMP v1, v2c, v3				
Data Rates Supported	802.11b/g: 1,2,5.5,11,6,9,12,18,24,36,48 and 54 Mbps; 802.11a: 6,9,12,18,24,36,48, and 54 Mbps; 802.11n: MCS 0-15 up to 300 Mbps; 802.11ac on 2G VHT MCS0-9 up to 400Mbps, 802.11ac on 5G: VHT MCS 0-9 up to 867 Mbps				
Operating Channels	2.4 GHz band: channel 1 through channel 13 5 GHz band: channel 36 through channel 165 Frequency band 4940 – 4990 GHz IEEE802.11 20MHz non-overlapping Channels 21, 25 (FCC) Frequency band 4900 – 5000 GHz IEEE802.11 20MHz non-overlapping Channel 184. 188, 192, 196 (Japan) *Channel availability depends on local regulatory restriction				
Antenna Configuration	802.11: 2X2 MIMO (transmit/receive on both antennas). Transmit power adjustment 1dB increment BTLE radio: 1x1				
Operating Frequencies	802.11: 2412 to 2472 MHz, 5180 to 5825 MHz BTLE radio: 2402 to 24835 MHz in 40 2 MHz wide channels				
GPS radio	Not available in first release				
	Performance and Capacity				
Concurrent Users	256 per radio				
SSID	8 per radio, 16 per AP				
	Certifications				
Wi-Fi Alliance (WFA)	802.11a/b/g/n/ac				
IoT Radio	Bluetooth® Low Energy (BLE) v4.2, and IEEE® 802.15.4 compliant				
	Regulatory				
Product Safety Certifications	IEC 60950-1, EN 60950-1, UL 60950-1, CSA 22.2 No.60950-1-03 AS/NZS 60950.1, RoHS Directive 2011/65/EU				
Radio Approvals	FCC CFR 47 Part 15, Class B, ICES-003 Class B, FCC Subpart C 15.247, FCC Subpart E 15.407, RSS- 247, EN 301 893, EN 300 328, EN 301 489 1 & 17, EN 50385, EN 55032 (CISPR 32), EN 60601-1-2, AS/ NZS4268 + CISPR32				
	Maximum Total Conducted Transmit Power One Antenna Tx				
Internal Antenna (AP-7662-680B30-xx)	2.4GHz Band: 23 dBm, 5 GHz Band: 23 dBm , BLE: 3dBm				
External Antenna (AP-7662-680B40-xx)	2.4GHz Band: 20 dBm, 5 GHz Band: 20 dBm , BLE: 3dBm				
	Maximum Total Conducted Transmit Power Two Antennas Tx				
Internal Antenna (AP-7662-680B30-xx)	2.4GHz Band: 26 dBm, 5 GHz Band: 26 dBm , BLE: 3dBm				
External Antenna (AP-7662-680B40-xx)	2.4GHz Band: 23 dBm, 5 GHz Band: 23 dBm , BLE: 3dBm				

Note: Actual available power would vary based on local regulatory requirement and actual channels used for operation.

# **Ordering Information**

Part Number	Product Name	Product Description
37121	AP-7662-680B30-US	WiNG 802.11ac Outdoor Wave 2, Access Point, 2x2:2, Dual Radio 802.11ac/abgn, internal antenna, Domain: United States, Puerto Rico
37122	AP-7662-680B30-WR	WiNG 802.11ac Outdoor Wave 2, Access Point, 2x2:2, Dual Radio 802.11ac/abgn, internal antenna Domain:Canada, Colombia, EMEA, Rest of World
37123	AP-7662-680B40-US	WiNG 802.11ac Outdoor Wave 2, Access Point, 2x2:2, Dual Radio 802.11ac/abgn, external antenna, Domain: United States, Puerto Rico
37124	AP-7662-680B40-WR	WiNG 802.11ac Outdoor Wave 2, Access Point, 2x2:2, Dual Radio 802.11ac/abgn, external antenna Domain: Canada, EMEA, Rest of World
37129	AP-7662-680B40-EG	WiNG 802.11ac Outdoor Wave 2, Access Point, 2x2:2, Dual Radio 802.11ac/abgn, external antenna Domain: Egypt
37130	AP-7662-680B30-IL	WiNG 802.11ac Outdoor Wave 2, Access Point, 2x2:2, Dual Radio 802.11ac/abgn, internal antenna Domain: Israel

Accessories	Part Number	Product Description	
H-Type Mounting Bracket	30519	WS-MBO-H01 H-Type Mtg Brkt (used for ceiling or wall mount)	
Pole Mounting Bracket	30520	WS-MBO-POLE01 Pole Mtg Brkt (used for mounting on pole)	
10" Extension Arm	30514	WS-MBO-ART01 2 Axis Ext. Mtg Bkt (must have Pole Mount - 30520)	
PoE Outdoor injector, US	AP-PSBIAS-7161-US	OUTDOOR POE INJECTOR US	
PoE Outdoor injector, WW	PD-9001GO-ENT	OUTDOOR POE INJECTOR ROW	
Legacy Pole Mount	KT-153143-01	OUTDOOR POE MOUNTING KIT (can use existing WiNG mounting hardware)	
Existing Extension Arm	KT-150173-01	OUTDOOR AP 12 IN EXT ARM FOR MNTG KIT (can use existing WiNG mounting hardware)	
Stainless Steel Mounting Bracket	KT-147407-02	OUTDOOR HDW KIT SS HARSH ENVIRONMENTS	

# Antennas for 7662e

Antenna Type	Part Number	Description			
Dipole					
Dipole	ML-2452-HPAG5A8-01	ML-2452-HPAG5A8-01			
Dipole	ML-2452-HPAG4A6-01	ML-2452-HPAG4A6-01			
Dipole	ML-2452-HPA6X6-036	802.11ABG 6-Port Omni Dipole Array			
Dipole	30724	WS-AO-DQ04360N 4dbi Omni / Outdoor, 2.4-2.5/5.15-5.875GHz, 4dBi, Omni antenna with standard N-type plug connector			
Dipole	ML-2499-HPA4-01	ANTENNA OUTDOOR 4dBi 2.4HGZ			
Dipole	ML-2452-HPA6-01	5.3dBi/6.1dBi N-type male, dual band			
Dipole	ML-5299-HPA5-01	ANTENNA, OUTDOOR,5dBi 5GHZ			
Dipole	ML-2499-HPA8-01	ANTENNA OUTDOOR 8dBi 2.4GHZ			
Dipole	ML-2499-FHPA5-01R	ANTENNA, OUTDOOR,5dBi 2.4GHZ			
Dipole	ML-5299-FHPA6-01R	Antenna 5G6dBOmni			
		Panel			
Panel	ML-2452-PNA5-01R	Antenna: 2.4/5 GHz, Outdoor, Panel, 5 dBi, Beam Width: E-Plane: 65 degrees, H-Plane: 120 degrees, Connector Type N-Male			
Panel	ML-2452-PNA7-01R	Antenna: 2.4/5 GHz, Outdoor, Panel, 7 dBi, Beam Width: E-Plane: 66 degrees, H-Plane: 68 degrees, Connector Type N-Male			
		Polarized Panel			
Polarized Panel	ML-2452-PNL6M4-N36	DUAL POLARIZED DUAL BAND NARROW BEAM DIRECTIONAL ANTENNA WITH 36 INCH CABLE, AND N-MALE CONNECTOR			
Polarized Panel	ML-2452-SEC6M4-N36	DUAL POLARIZED DUAL BAND WIDE BEAM DIRECTIONAL ANTENNA WITH 36 INCH CABLE AND N-MALE CONNECTOR			
Polarized Panel	ML-2452-SEC6M4-N30	DUAL BAND SECTOR WITH 30 INCH CABLE AND N CONNECTORS			
Polarized Panel	ML-2452-PNL9M3-N36	Outdoor, 3-Port,Dual-Band, 2V 1H, 11/10.7 dBi, 75/55 deg, CBL 36, N-Male			

Note: External antenna AP models need to order external antennas. Please refer to WLAN Antenna Guide for antenna details and other accessories.

## AP-7662i Radio Performance Summary AP-7662e Radio Performance Summary

Mode	SS	Bandwidth	Max Conducted Power Per Antenna	Receiver Sensivitity
2G, DSSS,1Mbps	-	20	23	-101
2G, DSSS,11Mbps	-	20	23	-95
2G, OFDM,54Mbps	-	20	23	-79
2G, VHT MCSO	1	20	23	-95
2G, HT, MCS8	2		23	-92
2G, VHT MCSO	1	40	23	-93
2G, HT, MCS8	2		23	-90
2G, VHT MCS7	1	20	23	-76
2G, HT, MCS15	2		23	-73
2G, VHT MCS7 2G, HT, MCS15	1	40	23	-74
	2		23	-71
5G, OFDM, 6Mbps	-	20	23	-94
5G, OFDM, 54Mbps	-	20	23	-79
5G, HT MCS15	2	20	23	-73
		40	23	-73
	2	20	22	-71
5G, VHT MCS8		40	22	-69
		80	22	-66
	2	40	21	-66
5G, VHT MCS9		80	21	-63

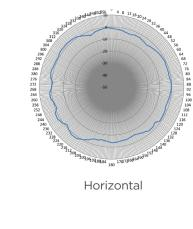
## 7662e

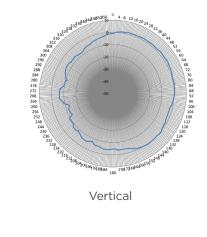
Mode	SS	Bandwidth	Max Conducted Power Per Antenna	Receiver Sensivitity
2G, DSSS,1Mbps	-	20	20	-100
2G, DSSS,11Mbps	-	20	20	-94
2G, OFDM,54Mbps	-	20	20	-78
2G, HT MCSO	1	20	20	-94
2G, HT, MCS8	2		20	-91
2G, HT MCSO	1	40	20	-92
2G, HT, MCS8	2		20	-89
2G, VHT MCS7	1	20	20	-75
2G, HT, MCS15	2		20	-72
2G, VHT MCS7	1	40	20	-73
2G, HT, MCS15	2		20	-70
5G, OFDM, 6Mbps	-	20	20	-93
5G, OFDM, 54Mbps	-	20	20	-78
5G, VHT MCS15	2	20	20	-72
		40	20	-72
5G, VHT MCS8	2	20	19	-70
		40	19	-68
		80	19	-65
	2	40	18	-65
5G, VHT MCS9		80	18	-62

# **AP-7662i Internal Antenna Patterns**

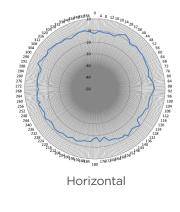
2.4GHz

7662i

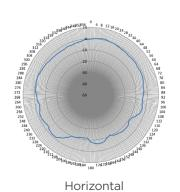




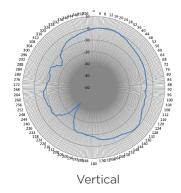
#### 5GHz



loT



Vertical



# Warranty

As a customer-centric company, Extreme Networks is committed to providing quality products and solutions. In the event that one of our products fails due to a defect, we have developed a comprehensive warranty that protects you and provides a simple way to get your products repaired or media replaced as soon as possible. For full warranty terms and conditions please go to: <u>support.extremenetworks.com</u>

## Service and Support

Extreme Networks provides comprehensive service offerings that range from Professional Services to design, deploy and optimization of customer networks, customized technical training, to service and support tailored to individual customer needs.

Please contact your Extreme Networks account executive for more information about Extreme Networks Service and Support.

# Wi Fi

The Wi-Fi CERTIFIED''' Logo is a certification mark of Wi-Fi Alliance•

# Bluetooth®

The Bluetooth\* word mark and logos are registered trademarks owned by the Bluetooth SIG, Inc. and any use of such marks by Extreme Networks is under license. Other trademarks and trade names are those of their respective owners.



http://www.extremenetworks.com/contact

©2019 Extreme Networks, Inc. All rights reserved. Extreme Networks and the Extreme Networks logo are trademarks or registered trademarks of Extreme Networks, Inc. in the United States and/or other countries. All other names are the property of their respective owners. For additional information on Extreme Networks Trademarks please see http://www.extremenetworks.com/company/legal/trademarks. Specifications and product availability are subject to change without notice. 12328-1019-11